Gorge Road West @ Adelaide Avenue

Tuesday, February 21, 2017



The data presented here is for information purposes only and should not be considered authoritative for construction, geotechnical, engineering, navigational, legal, or other site-specific uses. The information shared is owned by the Transportation Division of the Engineering Department at the District of Saanich. Accuracy is not guaranteed.

Major Route: Gorge Road West

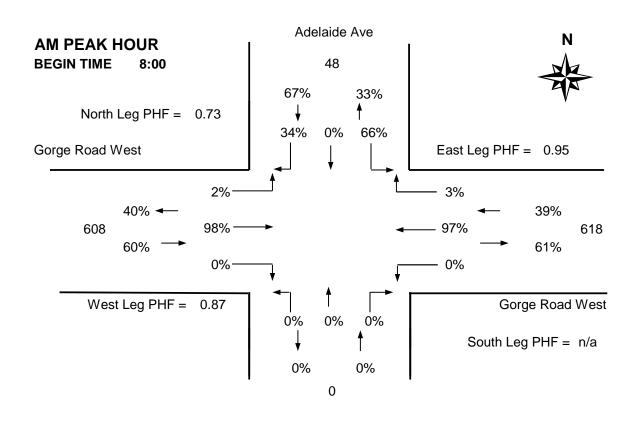
Minor Route: Adelaide Avenue

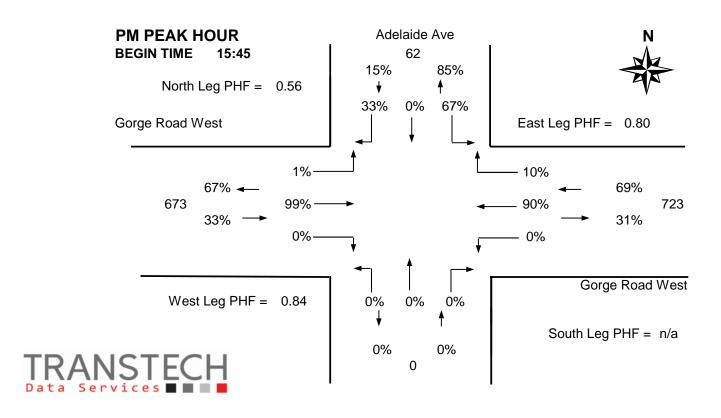
Date: Tuesday, February 21, 2017

Filename: Gorge Road West@Adelaide-Feb21-2017.xls

Station #: TIN001096

Intersection Type: 3-leg north approach
East/West Route: Gorge Road West
Weather: Clear and dry





Major Route: Gorge Road West Station #: TIN001096 3-leg north approach **Intersection Type:**

Minor Route: Adelaide Avenue

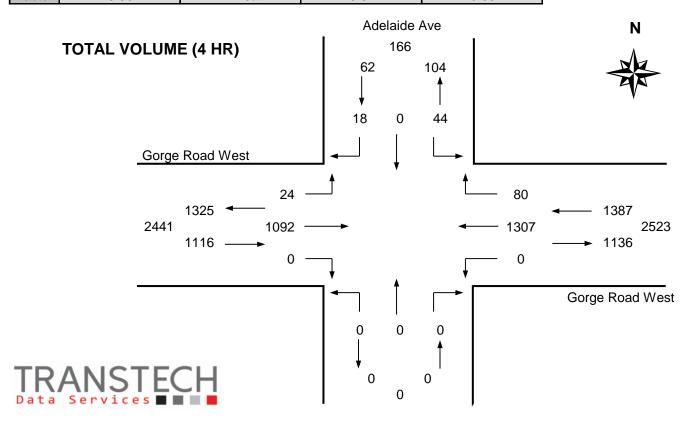
Tuesday, February 21, 2017 Date:

Gorge Road West East/West Route: Filename: Gorge Road West@Adelaide-Feb21-2017.xls Weather: Clear and dry

Comments:

Vehicle Data

													_					
Time	Adelaide Ave						Gorge	Road	West	Gorge Road West								
Period	Fr	om Noi	rth	Fre	om Sou	ıth	Fr	om We	est	Fr	om Ea	st	15 Min	Hourly		Pedes	strians	;
Starting	Left	Thru	Right	Left	Thru	Right	Left	Thru	Right	Left	Thru	Right	Total	Total	N	S	W	Е
7:30	1		0				1	87			46	0	135	-	0		0	0
7:45	5		1				2	86			44	0	138	-	0		0	0
8:00	3		4				2	88			60	2	159 *	-	0		1	0
8:15	7		0				1	103			59	2	172 +		2		0	0
8:30	5		6				2	79			63	1	156 *	625	1		1	0
8:45	6		1				3	84			53	3	150 *	637	0		1	1
9:00	1		1				2	75			52	3	134	612	1		0	0
9:15	3		1				0	58			61	1	124	564	0		0	0
Total	31	0	14	0	0	0	13	660	0	0	438	12	1168	-	4	0	3	1
Pk Hr	21	0	11	0	0	0	8	354	0	0	235	8	637 *	-	3	0	3	1
Pk Hr	0.75	n/a	0.46	n/a	n/a	n/a	0.67	0.86	n/a	n/a		0.67	0.93	_* = Pea	ak hou	ır		
Factor		0.73			n/a		0.87			0.95			+ = Peak 15 minutes					
15:30	3		1				2	49			118	1	174	-	0		1	0
15:45	1		0				1	51			116	2	171 *	-	0		0	1
16:00	0		2				1	63			145	10	221 +		0		0	0
16:15	2		0				0	40			91	18	151 *	717	5		0	0
16:30	3		1				1	65			96	20	186 *	729	1		1	0
16:45	1		0				1	54			107	8	171	729	0		0	0
17:00	0		0				2	51			94	4	151	659	1		0	3
17:15	3		0				3	59			102	5	172	680	0		0	0
Total	13	0	4	0	0	0	11	432	0	0	869	68	1397	-	7	0	2	4
Pk Hr	6	0	3	0	0	0	3	219	0	0	448	50	729 *	-	6	0	1	1
	0	•																
Pk Hr	0.50	n/a 0.56		n/a		n/a	0.75	0.84	n/a	n/a		0.63	0.82				-	



Major Route: Gorge Road West

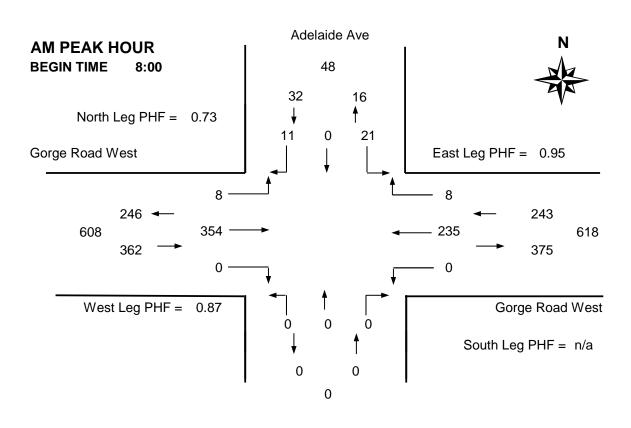
Minor Route: Adelaide Avenue

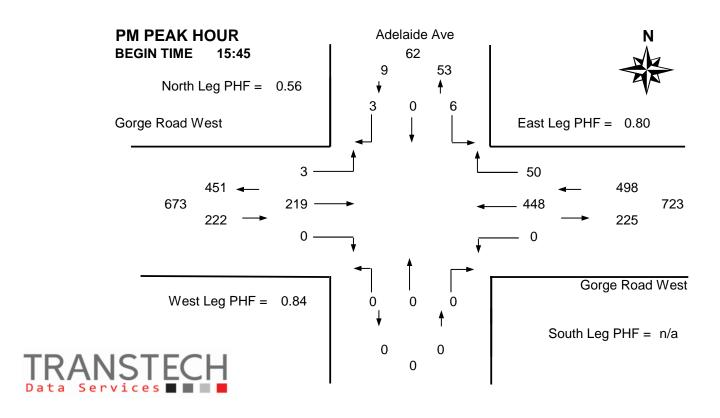
Date: Tuesday, February 21, 2017

Filename: Gorge Road West@Adelaide-Feb21-2017.xls

Station #: TIN001096

Intersection Type: 3-leg north approach
East/West Route: Gorge Road West
Weather: Clear and dry





Major Route: Gorge Road West Station #:

Minor Route: Adelaide Avenue

Tuesday, February 21, 2017 Date:

Gorge Road West@Adelaide-Feb21-2017.xls Filename:

TIN001096

Intersection Type: 3-leg north approach Gorge Road West East/West Route: Clear and dry Weather:

Comments:

Bicycle Data

Time	Adelaide Ave						Gorge Road West			Gorge	e Road	West		
Period	Fr	om No	rth	From South			From West			From East			15 Min	Hourly
Starting	Left	Thru	Right	Left	Thru	Right	Left	Thru	Right	Left	Thru	Right	Total	Total
7:30	2							3			0		5 +	-
7:45	1							2			0		3 *	-
8:00	0							0			0		0 *	-
8:15	0							2			0		2 *	10
8:30	0							2			0		2	7
8:45	0							1			0		1	5
9:00	0							1			0		1	6
9:15	0							0			0		0	4
Total	3	0	0	0	0	0	0	11	0	0	0	0	14	-
Pk Hr	3	0	0	0	0	0	0	7	0	0	0	0	10 *	-
15x4	4	0	0	0	0	0	0	8	0	0	0	0	12 +	-

15:30	0							0			4		4	-
15:45	0							0			0		0	-
16:00	0							0			2		2 *	-
16:15	0							0			3		3 *	9
16:30	0							2			1		3 *	8
16:45	0							3			1		4 +	12
17:00	0							0			1		1	11
17:15	0							0			3		3	11
Total	0	0	0	0	0	0	0	5	0	0	15	0	20	-
Pk Hr	0	0	0	0	0	0	0	5	0	0	7	0	12 *	-
15x4	0	0	0	0	0	0	0	12	0	0	12	0	24 +	-

4.11.		_	_	_	_	_	_	40	_	0	4.5	0	0.4	00
4 Hr	3	U	U	U	U	0	0	16	U	U	15	U	34	68

